Illinois State University

ISU ReD: Research and eData

Student Success

University Assessment Services

2020

University Assessment Services, National Survey of Student Engagement: College of Arts and Sciences, Math and Natural Sciences, First-Year; 2020

Illinois State University

Follow this and additional works at: https://ir.library.illinoisstate.edu/ssuas

Recommended Citation

Illinois State University, "University Assessment Services, National Survey of Student Engagement: College of Arts and Sciences, Math and Natural Sciences, First-Year; 2020" (2020). *Student Success*. 29. https://ir.library.illinoisstate.edu/ssuas/29

This Article is brought to you for free and open access by the University Assessment Services at ISU ReD: Research and eData. It has been accepted for inclusion in Student Success by an authorized administrator of ISU ReD: Research and eData. For more information, please contact ISUReD@ilstu.edu.

ABOUT NSSE

The National Survey of Student Engagement (NSSE) measures the amount of time and effort first-year and senior students put into their studies and other educationally purposeful activities. The NSSE also measures how colleges and universities deploy their resources and organize the curriculum and other learning opportunities to get students to participate in activities that decades of research studies show are linked to student learning.

NSSE was developed by the Center for Postsecondary Research at Indiana University and coordinated locally at ISU by University Assessment Services. It is administered in the spring semester to first-year and senior students.

More information:

ISU NSSE data and other information: https://assessment.illinoisstate.edu/surveys/student/ Center for Postsecondary Research, Indiana University: https://nsse.indiana.edu/nsse/

DATA NOTES

To protect respondent privacy, groups with small responses may not displayed. Some questions were not asked in some years. In those situations, results will be blank. Caution should be exercised when generalizing survey results based on low response rates and smaller demographic groups filtered by survey criteria to larger populations. Contact University Assessment Services for more information and research considerations.

COLLEGES AND MAJORS

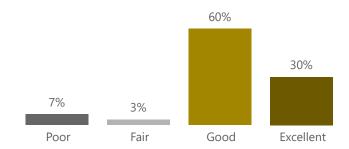
Students are asked to provide their major on the NSSE instrument. This report organizes majors in colleges. CAS is organized into three colleges. The table below displays the colleges. The last pages of this report display the colleges and majors.

College	Name
CAST	College of Applied Science & Technology
CAS-HUM	College of Arts & Sciences - Humanities
CAS-MNS	College of Arts & Sciences - Math & Natural Sciences
CAS-SS	College of Arts & Sciences - Social Sciences
COB	College of Business
COE	College of Education
MCN	Mennonite College of Nursing
PROVOST	Univ. College & Interdisc.
WKCFA	Wonsook Kim College of Fine Arts

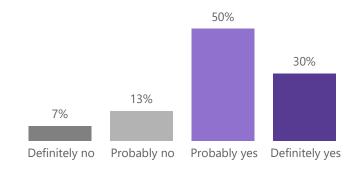
HELP / QUESTIONS

CAS-MNS

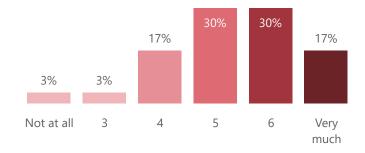
How would you evaluate your entire educational experience at ISU?



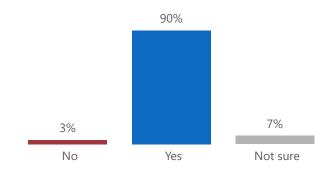
If you could start over again, would you attend ISU?



During the current school year, to what extent have your courses challenged you to do your best work?

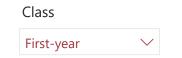


Do you intend to return to ISU next year?



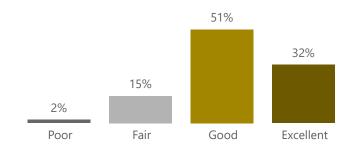
First-year students only



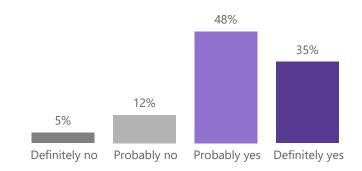


ALL ISU

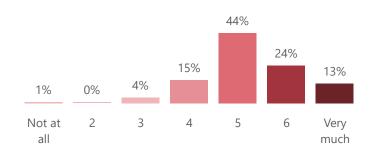
How would you evaluate your entire educational experience at ISU?



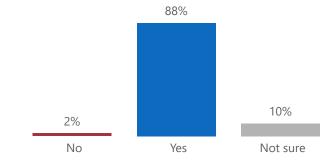
If you could start over again, would you attend ISU?



During the current school year, to what extent have your courses challenged you to do your best work?



Do you intend to return to ISU next year?



First-year students only

NSSE Year



Contribution to Knowledge, Skills, & Personal Development NSSE | ILLINOIS STATE UNIVERSITY

Survey Question: How much has your experience at ISU contributed to your knowledge, skills, and personal development in the following areas?

CAS-MNS

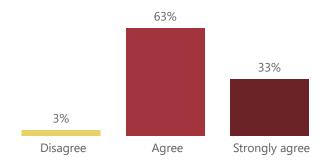
Sub-question	Very little	Some	Quite a bit	Very much
Acquiring job- or work-related knowledge and skills	13%	30%	33%	23%
Analyzing numerical and statistical information	7%	10%	57%	27%
Being an informed and active citizen	10%	43%	40%	7%
Developing or clarifying a personal code of values and ethics		43%	43%	13%
Solving complex real-world problems	7%	47%	40%	7%
Speaking clearly and effectively		40%	40%	20%
Thinking critically and analytically		17%	43%	40%
Understanding people of other backgrounds (economic, racial/ethnic, political, religious, nationality, etc.)	7%	34%	38%	21%
Working effectively with others	3%	37%	40%	20%
Writing clearly and effectively	13%	37%	43%	7%

Sub-question	Very little	Some	Quite a bit	Very much
Acquiring job- or work-related knowledge and skills	14%	33%	34%	19%
Analyzing numerical and statistical information	13%	34%	38%	16%
Being an informed and active citizen	13%	32%	39%	16%
Developing or clarifying a personal code of values and ethics	8%	37%	39%	17%
Solving complex real-world problems	10%	41%	34%	15%
Speaking clearly and effectively	4%	30%	45%	21%
Thinking critically and analytically	2%	21%	48%	29%
Understanding people of other backgrounds (economic, racial/ethnic, political, religious, nationality, etc.)	7%	27%	42%	24%
Working effectively with others	6%	29%	42%	22%
Writing clearly and effectively	8%	43%	36%	13%

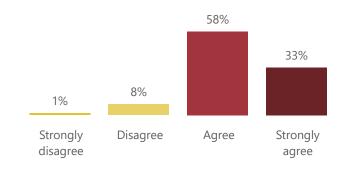
College	ollege Class		
CAS-MNS ~	First-year \vee	2020 ~	

CAS-MNS ALL ISU

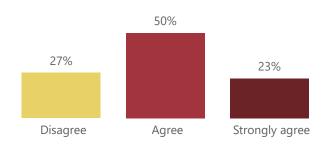
I feel comfortable being myself at ISU.



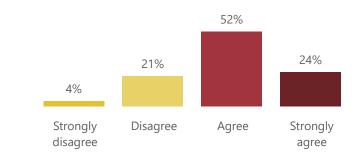
I feel comfortable being myself at ISU.



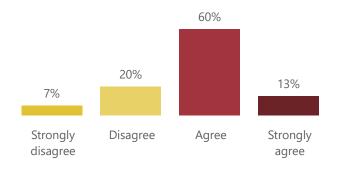
I feel like part of the community at ISU.



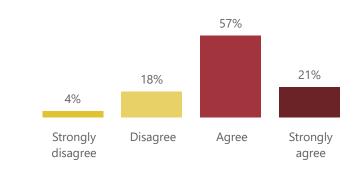
I feel like part of the community at ISU.



I feel valued by ISU.



I feel valued by ISU.



College CAS-MNS







Academic Engagement: Coursework Emphasis & Learning Strategies NSSE | ILLINOIS STATE UNIVERSITY

Survey Question: During the current school year, how often have you done or has your coursework emphasized the following?

CAS-MNS

Coursework Emphasis	Very little	Some	Quite a bit	Very much
Analyzing an idea, experience, or line of reasoning in depth by examining its parts	7%	17%	47%	30%
Applying facts, theories, or methods to practical problems or new situations	3%	24%	48%	24%
Evaluating a point of view, decision, or information source	7%	20%	53%	20%
Forming a new idea or understanding from various pieces of information	3%	30%	40%	27%
Memorizing course material		27%	40%	33%
Learning Strategies	Very little	Some	Quite a bit	Very much
Identified key information from reading assignments		20%	50%	30%
Reviewed your notes after class		23%	43%	33%
Summarized what you learned in class or from course materials	3%	30%	40%	27%

Coursework Emphasis	Very little	Some	Quite a bit	Very much
Analyzing an idea, experience, or line of reasoning in depth by examining its parts	2%	28%	42%	28%
Applying facts, theories, or methods to practical problems or new situations	3%	22%	51%	24%
Evaluating a point of view, decision, or information source	3%	29%	46%	22%
Forming a new idea or understanding from various pieces of information	3%	31%	45%	21%
Memorizing course material	2%	25%	46%	28%
Learning Strategies	Very little	Some	Quite a bit	Very much
Identified key information from reading assignments	2%	18%	52%	27%
Reviewed your notes after class	4%	29%	35%	32%
Summarized what you learned in class or from course materials	8%	29%	42%	22%



Survey Question: During the current school year, how often have you done or has your coursework emphasized the following?

CAS-MNS

Learning Activities	Very little	Some	Quite a bit	Very much
Combined ideas from different courses when completing assignments	3%	43%	37%	17%
Connected ideas from your courses to your prior experiences and knowledge		27%	40%	33%
Connected your learning to societal problems or issues	7%	60%	23%	10%
Examined the strengths and weaknesses of your own views on a topic or	3%	43%	37%	17%
issue				
Included diverse perspectives (political, religious, racial/ethnic, gender, etc.) in course discussions or assignments	10%	37%	43%	10%
Learned something that changed the way you understand an issue or concept	3%	30%	43%	23%
Tried to better understand someone else's views by imagining how an issue looks from his or her perspective	3%	21%	45%	31%

Learning Activities	Very little	Some	Quite a bit	Very much
Combined ideas from different courses when completing assignments	5%	45%	37%	13%
Connected ideas from your courses to your prior experiences and knowledge	1%	21%	49%	29%
Connected your learning to societal problems or issues	5%	45%	32%	18%
Examined the strengths and weaknesses of your own views on a topic or issue	5%	33%	44%	18%
Included diverse perspectives (political, religious, racial/ethnic, gender, etc.) in course discussions or assignments	8%	33%	40%	18%
Learned something that changed the way you understand an issue or concept	2%	33%	45%	21%
Tried to better understand someone else's views by imagining how an issue looks from his or her perspective	1%	26%	45%	27%



Survey Question: During the current school year, how often have you done or has your coursework emphasized the following?

CAS-MNS

Student Academic Work	Very little	Some	Quite a bit	Very much
Asked another student to help you understand course material	3%	37%	47%	13%
Asked questions or contributed to course discussions in other ways	3%	43%	37%	17%
Attended an art exhibit, play, or other arts performance (dance, music, etc.)	59%	41%		
Come to class without completing readings or assignments	20%	70%	7%	3%
Explained course material to one or more students		23%	60%	17%
Given a course presentation	17%	37%	30%	17%
Prepared for exams by discussing or working through course material with other students	7%	33%	40%	20%
Prepared two or more drafts of a paper or assignment before turning it in				
Worked with other students on course projects or assignments	3%	40%	43%	13%

Student Academic Work	Very little	Some	Quite a bit	Very much
Asked another student to help you understand course material	7%	41%	37%	15%
Asked questions or contributed to course discussions in other ways	4%	41%	36%	19%
Attended an art exhibit, play, or other arts performance (dance, music, etc.)	54%	32%	9%	4%
Come to class without completing readings or assignments	24%	60%	11%	5%
Explained course material to one or more students	3%	33%	43%	21%
Given a course presentation	15%	41%	34%	10%
Prepared for exams by discussing or working through course material with other students	12%	39%	36%	14%
Worked with other students on course projects or assignments	5%	44%	37%	14%



Survey Question: During the current school year, how often have you done or has your coursework emphasized the following?

CAS-MNS

Quantitative Reasoning	Very little	Some	Quite a bit	Very much
Evaluated what others have concluded from numerical information	7%	37%	37%	20%
Reached conclusions based on your own analysis of numerical information (numbers, graphs, statistics, etc.)		23%	57%	20%
Used numerical information to examine a real-world problem or issue	7%	40%	37%	17%
(unemployment, climate change, public health, etc.)				

Quantitative Reasoning	Very little	Some	Quite a bit	Very much
Evaluated what others have concluded from numerical information	13%	47%	29%	10%
Reached conclusions based on your own analysis of numerical information (numbers, graphs, statistics, etc.)	11%	37%	39%	13%
Used numerical information to examine a real-world problem or issue (unemployment, climate change, public health, etc.)	15%	40%	34%	11%

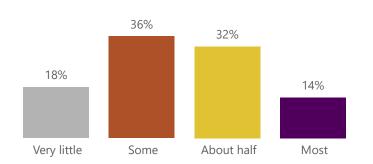


CAS-MNS

Average number hours per week on assigned reading

5.6

Of the time you spend preparing for class in a typical 7-day week, about how much is on assigned reading?



Average number of pages written in the past year

36.0

Number of papers, reports and other writing tasks in the current school year by page length

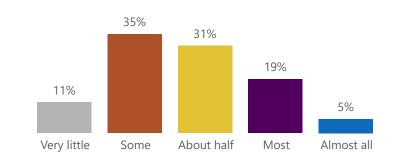
Page # ▼	None	1-2	3-5	6-10	11-15	More than 20 papers
Up to 5 pages	10%	30%	30%	13%	13%	3%
Between 6 and 10 pages	57%	20%	17%	3%	3%	
11 pages or more	83%	13%		3%		

ALL ISU

Average number hours per week on assigned reading

6.3

Of the time you spend preparing for class in a typical 7-day week, about how much is on assigned reading?



Average number of pages written in past year

31.4

Number of papers, reports and other writing tasks in the current school year by page length

Page # ▼	None	1-2	3-5	6-10	11-15	16-20	More than 20 papers
Up to 5 pages	8%	26%	37%	17%	8%	1%	3%
Between 6 and 10 pages	49%	36%	11%	3%	1%	0%	
11 pages or more	88%	10%	0%	1%	0%		

CAS-MNS V

Class
First-year

NSSE Year

College

CAS-MNS

Survey Questions: During the current school year, how often have you done the following and During the current school year, how often have your instructors done the following?

CAS-MNS

CAS-IVINS				
How often have you done the following:	Very little	Some	Quite a bit	Very much
Discussed course topics, ideas, or concepts with a faculty member outside of class	20%	50%	23%	7%
Discussed your academic performance with a faculty member	17%	53%	17%	13%
Talked about career plans with a faculty member	13%	53%	20%	13%
Worked with a faculty member on activities other than coursework	53%	27%	10%	10%
(committees, student groups, etc.)	33%	2170	1076	1070
How often have faculty done the following:	Very little	Some	Quite a bit	Very much
Clearly explained course goals and requirements		23%	53%	23%
Provided feedback on a draft or work in progress	13%	27%	43%	17%
Provided prompt and detailed feedback on tests or completed assignments	7%	37%	43%	13%
Taught course sessions in an organized way		20%	53%	27%
Used examples or illustrations to explain difficult points	3%	23%	50%	23%
How often have you done the following:	Very little	Some	Quite a bit	Very much
Discussed course topics, ideas, or concepts with a faculty member outside of class	36%	41%	13%	10%
Discussed your academic performance with a faculty member	24%	52%	15%	9%
Talked about career plans with a faculty member	16%	45%	28%	12%
Worked with a faculty member on activities other than coursework (committees, student groups, etc.)	50%	30%	12%	8%
How often have faculty done the following:	Very little	Some	Quite a bit	Very much
Clearly explained course goals and requirements		18%	50%	31%
Provided feedback on a draft or work in progress	13%	36%	34%	17%
Provided prompt and detailed feedback on tests or completed assignments	14%	35%	35%	15%
Taught course sessions in an organized way	2%	20%	52%	26%
Used examples or illustrations to explain difficult points	2%	19%	50%	28%

Class

First-year

NSSE Year

2020

Survey Question: How much does ISU emphasize the following?

CAS-MNS

Items	Very little	Some	Quite a bit	Very much
Attending campus activities and events (performing arts, athletic events, etc.)	10%	33%	27%	30%
Attending events that address important social, economic, or political issues	27%	47%	20%	7%
Encouraging contact among students from different backgrounds (social, racial/ethnic, religious, etc.)	13%	37%	20%	30%
Helping you manage your non-academic responsibilities (work, family, etc.)	20%	43%	23%	13%
Providing opportunities to be involved socially	7%	10%	43%	40%
Providing support for your overall well-being (recreation, health care, counseling, etc.)	7%	10%	57%	27%
Providing support to help students succeed academically	3%	20%	33%	43%
Spending significant amounts of time studying and on academic work	3%	17%	47%	33%
Using learning support services (tutoring services, writing center, etc.)		17%	40%	43%

Items	Very little	Some	Quite a bit	Very much
Attending campus activities and events (performing arts, athletic events, etc.)	8%	25%	41%	26%
Attending events that address important social, economic, or political issues	18%	40%	27%	14%
Encouraging contact among students from different backgrounds (social, racial/ethnic, religious, etc.)	13%	28%	34%	25%
Helping you manage your non-academic responsibilities (work, family, etc.)	25%	38%	25%	11%
Providing opportunities to be involved socially	5%	26%	43%	26%
Providing support for your overall well-being (recreation, health care, counseling, etc.)	7%	21%	45%	27%
Providing support to help students succeed academically	4%	19%	50%	27%
Spending significant amounts of time studying and on academic work	1%	19%	57%	24%
Using learning support services (tutoring services, writing center, etc.)	6%	15%	43%	36%



Survey Question: Please rate the quality of your interactions with the following people at ISU.

CAS-MNS

Group	Poor	Okay/Good	Excellent
Quality of interactions with academic advisors	3%	47%	50%
Quality of interactions with faculty	3%	50%	47%
Quality of interactions with other administrative staff and offices	7%	50%	43%
Quality of interactions with student services staff	4%	54%	42%
Quality of interactions with students	7%	40%	53%

Group	Poor	Okay/Good	Excellent
Quality of interactions with academic advisors	3%	33%	65%
Quality of interactions with faculty	3%	45%	52%
Quality of interactions with other administrative staff and offices	6%	50%	44%
Quality of interactions with student services staff	6%	46%	47%
Quality of interactions with students	5%	47%	48%



Survey Question: Which of the following have you done or plan to do before you graduate?

CAS-MNS

Avg. # of High Impact Practices (seniors only)
(Blank)

High Impact Practice	Do not plan to do	Done or in progress	Have not decided	Plan to do
Culminating senior experience (capstone course, senior project or thesis, comprehensive exam, portfolio, etc.)	10%		37%	53%
Formal leadership role in a student organization or group	23%	10%	30%	37%
Internship, co-op, field experience, student teaching, or clinical placement	13%	3%	7%	77%
Learning community or some other formal program where groups of students take two or more classes together	20%	10%	33%	37%
Study abroad program	23%		30%	47%
Work with a faculty member on a research project	10%	7%	27%	57%

ALL ISU

Avg. # of High Impact Practices (seniors only)
(Blank)

High Impact Practice	Do not plan to do	Done or in progress	Have not decided	Plan to do
Culminating senior experience (capstone course, senior project or thesis, comprehensive exam, portfolio, etc.)	12%	0%	39%	48%
Formal leadership role in a student organization or group	22%	14%	25%	38%
Internship, co-op, field experience, student teaching, or clinical placement	6%	5%	13%	76%
Learning community or some other formal program where groups of students take two or more classes together	26%	5%	40%	28%
Study abroad program	29%	1%	32%	38%
Work with a faculty member on a research project	29%	4%	35%	32%

College Class NSSE Year

CAS-MNS
First-year
2020



Equity, Diversity, & Inclusion: Conversations with Diverse Groups NSSE | ILLINOIS STATE UNIVERSITY

Survey Question: During the last school year, how often have you had discussions with people from the following groups?

CAS-MNS

Groups ▼	Never	Sometimes	Often	Very Often
People with religious beliefs other than your own	3%	17%	40%	40%
People with political views other than your own	7%	10%	53%	30%
People of a race or ethnicity other than your own		10%	53%	37%
People from an economic background other than your own		10%	50%	40%

ALL ISU

Groups	Never	Sometimes	Often	Very Often
People with religious beliefs other than your own	4%	25%	37%	34%
People with political views other than your own	4%	29%	40%	27%
People of a race or ethnicity other than your own	3%	18%	41%	38%
People from an economic background other than your own	3%	18%	41%	38%

College CAS-MNS V

Class
First-year

NSSE Year

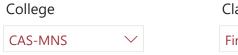
Equity, Diversity, & Inclusion: Diversity-related Activities NSSE | ILLINOIS STATE UNIVERSITY

Survey Question: During the last school year, how often have you done the following? (asked in 2020 only)


CAS-MNS

Activities	Never	Sometimes	Often	Very Often
Attended events, activities, or presentations that reflect an appreciation for diverse groups of people	30%	37%	23%	10%
Participated in a demonstration for a diversity-related cause (rally, protest, etc.)	69%	21%	10%	
Participated in a diversity-related club or organization	57%	27%	13%	3%
Participated in the activities of centers related to specific groups (racial- ethnic, cultural, religious, gender, LGBT, etc.)	53%	13%	23%	10%
Reflected on your cultural identity	43%	30%	20%	7%

Activities	Never	Sometimes	Often	Very Often
Attended events, activities, or presentations that reflect an appreciation for diverse groups of people	29%	37%	21%	12%
Participated in a demonstration for a diversity-related cause (rally, protest, etc.)	70%	19%	6%	5%
Participated in a diversity-related club or organization		26%	11%	8%
Participated in the activities of centers related to specific groups (racial- ethnic, cultural, religious, gender, LGBT, etc.)	47%	27%	15%	11%
Reflected on your cultural identity	34%	35%	19%	12%







Equity, Diversity, & Inclusion: Supportive Environment NSSE | ILLINOIS STATE UNIVERSITY

Survey Question: How much does ISU provide a supportive environment for the following forms of diversity? (asked in 2020 only)

CAS-MNS

Forms	Very little	Some	Quite a bit	Very much
Disability status	3%	23%	57%	17%
Economic background	3%	30%	47%	20%
Gender identity		27%	43%	30%
Political affiliation	3%	30%	47%	20%
Racial/Ethnic identity	7%	23%	47%	23%
Religious affiliation		28%	41%	31%
Sexual orientation		28%	38%	34%

ALL ISU

Forms	Very little	Some	Quite a bit	Very much
Disability status	10%	28%	39%	23%
Economic background	8%	35%	36%	21%
Gender identity	4%	24%	42%	30%
Political affiliation	11%	35%	34%	19%
Racial/Ethnic identity	6%	25%	43%	26%
Religious affiliation	9%	31%	36%	24%
Sexual orientation	5%	24%	39%	32%

College Class NSSE Year

CAS-MNS

First-year

2020

Survey Question: How much does ISU emphasize the following? (asked in 2020 only)

CAS-MNS

Item	Very little	Some	Quite a bit	Very much
Creating an overall sense of community among students	3%	30%	47%	20%
Demonstrating a commitment to diversity		38%	45%	17%
Ensuring that you are not stigmatized because of your identity (racial/ethnic, gender, religious, sexual orientation, etc.)	7%	23%	50%	20%
Helping students develop the skills to confront discrimination and harassment		33%	40%	17%
Providing information about anti-discrimination and harassment policies		23%	47%	27%
Providing students with the resources needed for success in a multicultural world		37%	50%	10%
Taking allegations of discrimination or harassment seriously		20%	50%	30%

Items	Very little	Some	Quite a bit	Very much
Creating an overall sense of community among students	5%	30%	41%	24%
Demonstrating a commitment to diversity	5%	32%	38%	25%
Ensuring that you are not stigmatized because of your identity (racial/ethnic, gender, religious, sexual orientation, etc.)	6%	28%	41%	25%
Helping students develop the skills to confront discrimination and harassment	13%	34%	31%	22%
Providing information about anti-discrimination and harassment policies	10%	31%	34%	24%
Providing students with the resources needed for success in a multicultural world	7%	36%	39%	18%
Taking allegations of discrimination or harassment seriously	7%	25%	42%	27%



Survey Question: During the current school year, how much has your coursework emphasized the following? (asked in 2020 only)

CAS-MNS

Emphasis	Very little	Some	Quite a bit	Very much
Developing the skills necessary to work effectively with people from various backgrounds	13%	40%	40%	7%
Discussing issues of equity or privilege	17%	40%	33%	10%
Exploring your own background through projects, assignments, or	30%	30%	30%	10%
programs				
Learning about other cultures	20%	37%	37%	7%
Recognizing your own cultural norms and biases		33%	37%	7%
Respecting the expression of diverse ideas	7%	53%	30%	10%
Sharing your own perspectives and experiences	14%	45%	31%	10%

Emphasis	Very little	Some	Quite a bit	Very much
Developing the skills necessary to work effectively with people from various backgrounds	16%	37%	33%	14%
Discussing issues of equity or privilege	17%	35%	32%	17%
Exploring your own background through projects, assignments, or programs		38%	35%	13%
Learning about other cultures	12%	41%	32%	16%
Recognizing your own cultural norms and biases		34%	35%	17%
Respecting the expression of diverse ideas		37%	39%	20%
Sharing your own perspectives and experiences	8%	30%	44%	18%



CAS-MNS

Items •	0	1-5	6-10	11-15	16-20	21-25	26-30	More than 30 hrs
Commuting to campus (driving, walking, etc.)	40%	50%	7%					3%
Doing community service or volunteer work	70%	17%	13%					
Participating in co-curricular activities (organizations, campus publications, student government, fraternity or sorority, intercollegiate or intramural sports, etc.)	27%	40%	20%	7%	3%		3%	
Preparing for class (studying, reading, writing, doing homework or lab work, analyzing data, rehearsing, and other academic activities)		13%	23%	13%	20%	20%	3%	7%
Providing care for dependents (children, parents, etc.)	93%		7%					
Relaxing and socializing (time with friends, video games, TV or videos, keeping up with friends online, etc.)		17%	27%	27%	7%	7%	7%	10%
Working for pay OFF CAMPUS	70%	7%	10%	3%		7%		3%
Working for pay ON CAMPUS	80%	3%	7%	7%	3%			

Items	0	1-5	6-10	11-15	16-20	21-25	26-30	More than 30 hrs
Commuting to campus (driving, walking, etc.)	40%	44%	10%	4%	0%	0%		1%
Doing community service or volunteer work	64%	29%	4%	2%	0%	1%		
Participating in co-curricular activities (organizations, campus publications, student government, fraternity or sorority, intercollegiate or intramural sports, etc.)	25%	37%	20%	10%	4%	2%	1%	1%
Preparing for class (studying, reading, writing, doing homework or lab work, analyzing data, rehearsing, and other academic activities)		11%	24%	27%	22%	10%	2%	4%
Providing care for dependents (children, parents, etc.)	88%	7%	3%	2%		0%		
Relaxing and socializing (time with friends, video games, TV or videos, keeping up with friends online, etc.)	1%	16%	23%	24%	11%	12%	4%	9%
Working for pay OFF CAMPUS	81%	6%	4%	4%	2%	2%	0%	1%
Working for pay ON CAMPUS	82%	3%	6%	4%	4%	0%	0%	





Colleges & Majors: CAST, CAS-HUM, CAS-SS ILLINOIS STATE UNIVERSITY

College	Major
CAST	Aero-, astronautical engineering
CAST	Agriculture
CAST	Allied health
CAST	Biomedical engineering
CAST	Chemical engineering
CAST	Civil engineering
CAST	Computer engineering and technology
CAST	Computer information systems
CAST	Computer science
CAST	Criminal justice
CAST	Criminology
CAST	Dentistry
CAST	Electrical or electronic engineering
CAST	Engineering (general)
CAST	Family and consumer studies
CAST	Forensics
CAST	Health science
CAST	Health technology (medical, dental, laboratory)
CAST	Healthcare administration and policy
CAST	Industrial engineering
CAST	Information systems
CAST	Information technology
CAST	Justice administration
CAST	Kinesiology
CAST	Law
CAST	Materials engineering
CAST	Mechanical engineering
CAST	Medicine
CAST	Military science
CAST	Network security and systems
CAST	Nutrition and dietetics
CAST	Occupational safety and health
CAST	Occupational therapy
CAST	Other agr. and natural resources
CAST	Other computer science and technology
CAST	Other engineering
CAST	Other health professions
CAST	Parks, recreation, leisure studies, sports management
CAST	Petroleum engineering
CAST	Physical Education
CAST	Physical therapy

College	Major
CAST	Public administration, policy
CAST	Public safety and emergency management
CAST	Rehabilitation sciences
CAST	Software engineering
CAST	Technical, vocational studies
CAST	Telecommunications
CAST	Veterinary science
College	Major
CAS-HU	M Broadcast communications
CAS-HU	M Communications (general)
CAS-HU	M English (language and literature)

College	Major
CAS-HUM	Broadcast communications
CAS-HUM	Communications (general)
CAS-HUM	English (language and literature)
CAS-HUM	French (language and literature)
CAS-HUM	Gender studies
CAS-HUM	Humanities (general)
CAS-HUM	Journalism
CAS-HUM	Mass communications and media studies
CAS-HUM	Other communications
CAS-HUM	Other humanities
CAS-HUM	Other language and literature
CAS-HUM	Philosophy
CAS-HUM	Public Relations and Advertising
CAS-HUM	Religion
CAS-HUM	Spanish (language and literature)
CAS-HUM	Speech
CAS-HUM	Theological studies, ministry

	College	Major
	CAS-SS	Anthropology
	CAS-SS	Economics
	CAS-SS	Ethnic studies
	CAS-SS	Geography
	CAS-SS	History
	CAS-SS	International relations
	CAS-SS	Other social sciences
	CAS-SS	Political Science
	CAS-SS	Professional studies (general)
	CAS-SS	Psychology
	CAS-SS	Social sciences (general)
	CAS-SS	Social studies education
	CAS-SS	Social work
	CAS-SS	Sociology
	CAS-SS	Speech therapy

CAS-SS Urban planning



Colleges & Majors: CAS-MNS, COB, COE, MCN, WKCFA, PROV ILLINOIS STATE UNIVERSITY

College	Major
CAS-MNS	Astronomy
CAS-MNS	Atmospheric sciences (meteorology)
CAS-MNS	Biochemistry or biophysics
CAS-MNS	Bioengineering
CAS-MNS	Biology (general)
CAS-MNS	Biomed Sci
CAS-MNS	Botany
CAS-MNS	Cell and molecular biology
CAS-MNS	Chemistry
CAS-MNS	Earth science (including geology)
CAS-MNS	Environmental science/studies
CAS-MNS	Marine science
CAS-MNS	Mathematics
CAS-MNS	Mathematics education
CAS-MNS	Microbiology or bacteriology
CAS-MNS	Natural resources and conservation
CAS-MNS	Natural science
CAS-MNS	Neuroscience
CAS-MNS	Other biological Sciences
CAS-MNS	Other physical sciences
CAS-MNS	Pharmacy
CAS-MNS	Physical sciences (general)
CAS-MNS	Physics
CAS-MNS	Physiology and developmental biology
CAS-MNS	Statistics
CAS-MNS	Zoology

College	Major
COB	Accounting
COB	Business administration
COB	Business education
COB	Entrepreneurial studies
COB	Finance
COB	Hospitality and tourism
COB	International business
COB	Management
COB	Management information systems
COB	Marketing
COB	Organizational leadership or behavior
COB	Other business
COB	Supply chain and operations management

College	Major
COE	Early childhood education
COE	Education (general)
COE	Elementary, middle school education
COE	Other education
COE	Secondary education
COE	Special education
College	Major
MCN	Nursing
College	Major
WKCFA	Architecture
WKCFA	Art history
WKCFA	Arts, fine and applied
WKCFA	Music
WKCFA	Music or art education
WKCFA	Other fine and performing arts
WKCFA	Theater or drama
College	Major
	<u> </u>
PROV	General studies
PROV	Liberal arts and sciences
PROV	Multi, Interdisciplinary studies

College	Name
CAST	College of Applied Science & Technology
CAS-HUM	College of Arts & Sciences - Humanities
CAS-MNS	College of Arts & Sciences - Math & Natural Sciences
CAS-SS	College of Arts & Sciences - Social Sciences
СОВ	College of Business
COE	College of Education
MCN	Mennonite College of Nursing
PROVOST	Univ. College & Interdisc.
WKCFA	Wonsook Kim College of Fine Arts

Undecided, undeclared

PROV