Illinois State University

ISU ReD: Research and eData

Student Success

University Assessment Services

2021

University Assessment Services, Beginning College Survey of Student Engagement: Transfer Student Institutional Report, 2021

Illinois State University

Follow this and additional works at: https://ir.library.illinoisstate.edu/ssuas

Recommended Citation

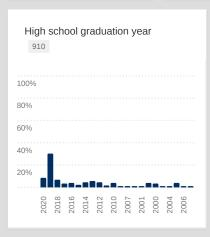
Illinois State University, "University Assessment Services, Beginning College Survey of Student Engagement: Transfer Student Institutional Report, 2021" (2021). *Student Success*. 2. https://ir.library.illinoisstate.edu/ssuas/2

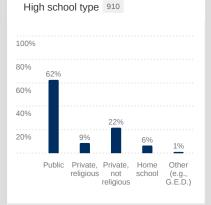
This Article is brought to you for free and open access by the University Assessment Services at ISU ReD: Research and eData. It has been accepted for inclusion in Student Success by an authorized administrator of ISU ReD: Research and eData. For more information, please contact ISUReD@ilstu.edu.

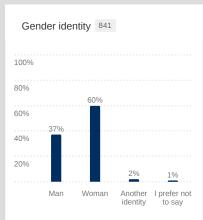


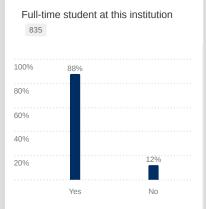
BCSSE beginning college survey of student engagement

Demographic and Background Characteristics of Transfer





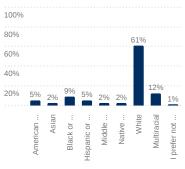


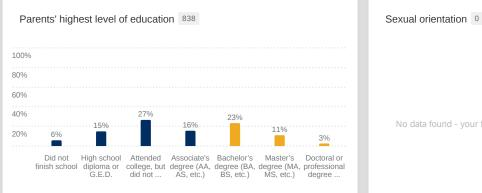












No data found - your filters may be too exclusive!





30%

А A

college? 841

40%

20%

28%

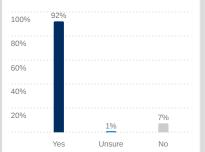
B+

17%

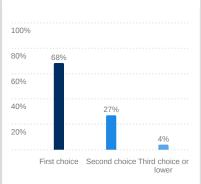
В B-C+ or

4% 2%

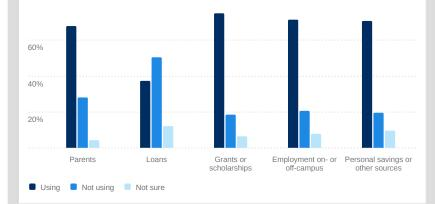
lower



This institution was your: 838

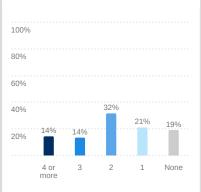


Which of the following sources are you using to pay for education expenses (tuition, fees, books, room & board, etc)? 844

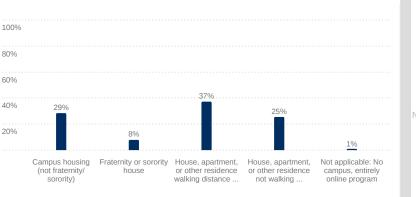


Which of the following best describes where you will be living while attending

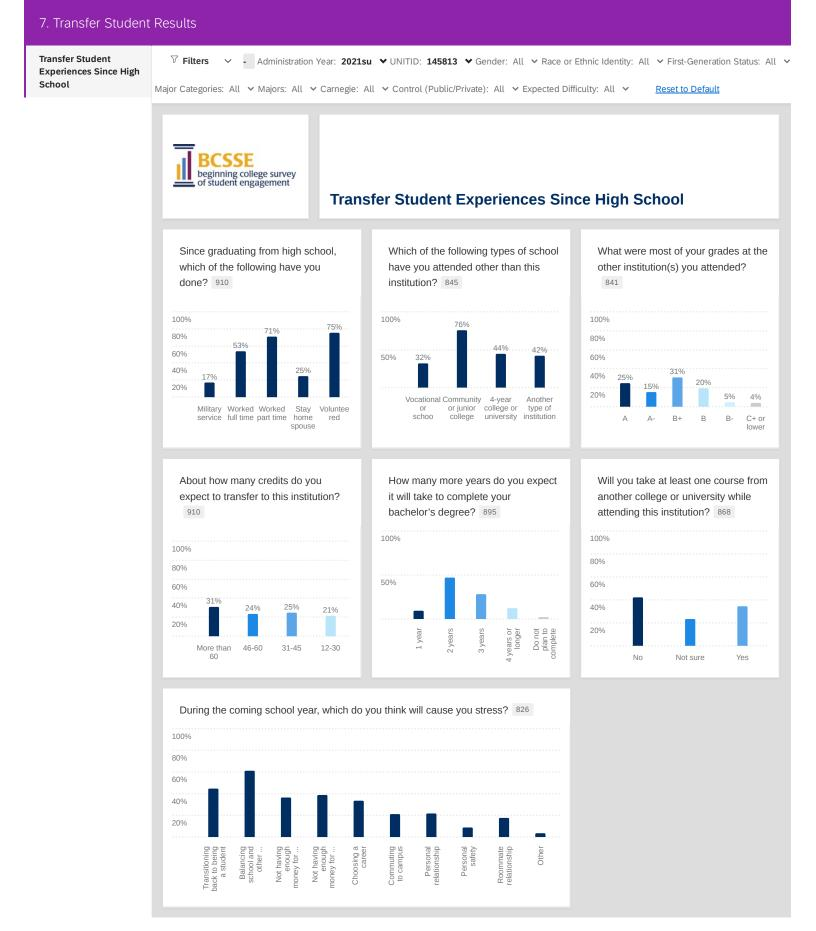
How many of your close friends will attend this institution during the coming year? 838



Are you a student-athlete on a team sponsored by your institution's athletics department? 0



No data found - your filters may be too exclusive!





 How Students Spend Their Time

 \[
 Filters \vdots - Administration Year: 2021su \vdots UNITID: 145813 \vdots Gender: All \vdots Race or Ethnic Identity: All \vdots First-Generation Status: All \vdots

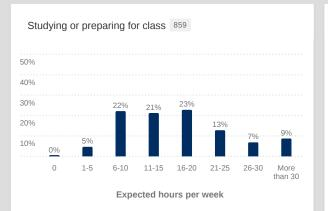
 Major Categories: All \vdots Majors: All \vdots Carnegie: All \vdots Control (Public/Private): All \vdots Expected Difficulty: All \vdots

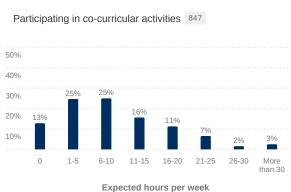
 Reset to Default



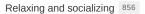
How Transfer Students Expect to Spend Their Time

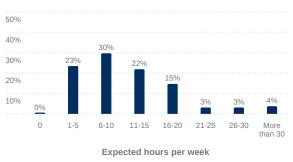
Students spend time on many activities—studying, working, co-curriculars, socializing, etc.—and often expect to apportion their time similarly in the first year of college (<u>Mu & Cole, 2019</u>). However, the past is not a perfect predictor of the future. The results below show how much time your students expect to devote to the following activities during the upcoming academic year. Some of these activities facilitate learning (e.g., studying or preparing for class), while others may distract from learning (e.g., too many hours spent working for pay). Understanding these expectations helps campuses

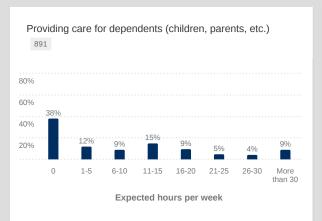












Commuting to campus (driving, walking, etc.) 895

