Illinois State University

## ISU ReD: Research and eData

## Student Success

University Assessment Services

2021

# University Assessment Services, Beginning College Survey of Student Engagement: First Generation Transfer Student Institutional Report, 2021

Illinois State University

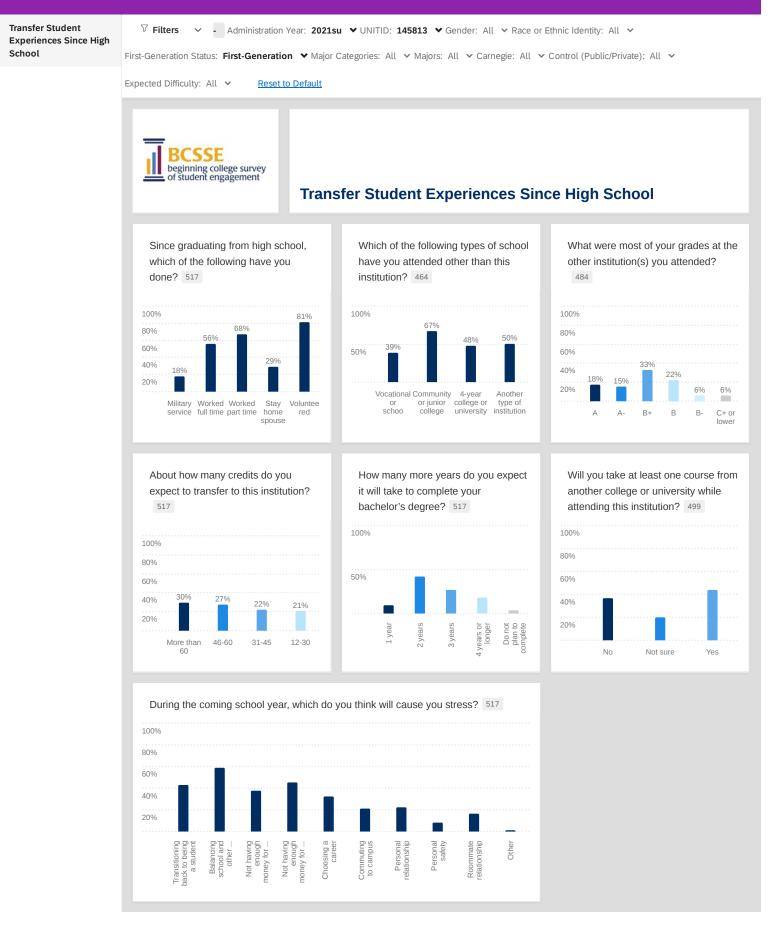
Follow this and additional works at: https://ir.library.illinoisstate.edu/ssuas

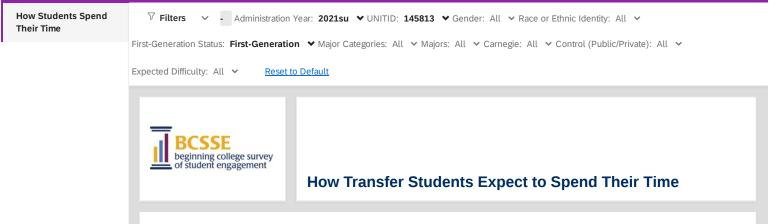
### **Recommended Citation**

Illinois State University, "University Assessment Services, Beginning College Survey of Student Engagement: First Generation Transfer Student Institutional Report, 2021" (2021). *Student Success*. 1. https://ir.library.illinoisstate.edu/ssuas/1

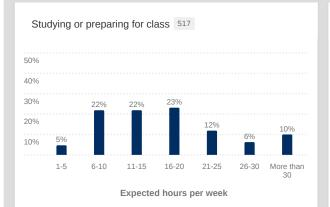
This Article is brought to you for free and open access by the University Assessment Services at ISU ReD: Research and eData. It has been accepted for inclusion in Student Success by an authorized administrator of ISU ReD: Research and eData. For more information, please contact ISUReD@ilstu.edu.



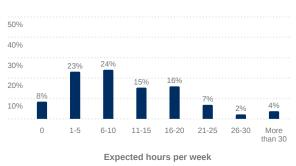


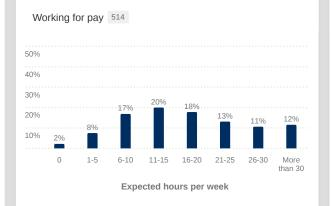


Students spend time on many activities—studying, working, co-curriculars, socializing, etc.—and often expect to apportion their time similarly in the first year of college (<u>Mu & Cole, 2019</u>). However, the past is not a perfect predictor of the future. The results below show how much time your students expect to devote to the following activities during the upcoming academic year. Some of these activities facilitate learning (e.g., studying or preparing for class), while others may distract from learning (e.g., too many hours spent working for pay). Understanding these expectations helps campuses

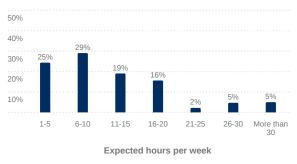


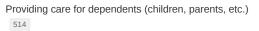
#### Participating in co-curricular activities 505

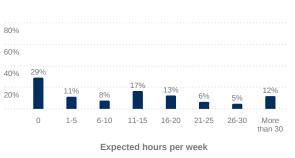




#### Relaxing and socializing 514







Commuting to campus (driving, walking, etc.) 517

